

WI-PS505V
6-Port 48V 100Mbps
VoIP PoE Switch with 4-Port PoE
Data sheet

# Highlights

- 6 100Mbps Ports with 4 PoE ports
- Supports PoE power up to 30W for each port
- Support 250meters Long-Range PoE transmission
- Supports PoE IEEE 802.3af/at compliant PDs
- Internal power adapter supply 30W
- Port VLAN function prevent voice data obstruct
- Qos for Voice with smoother VoIP data transmission

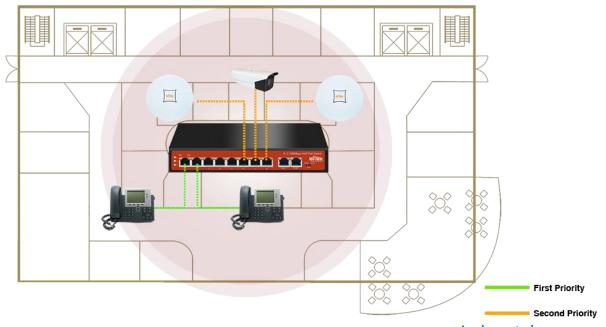
## **Product**







# **Typical Applications**



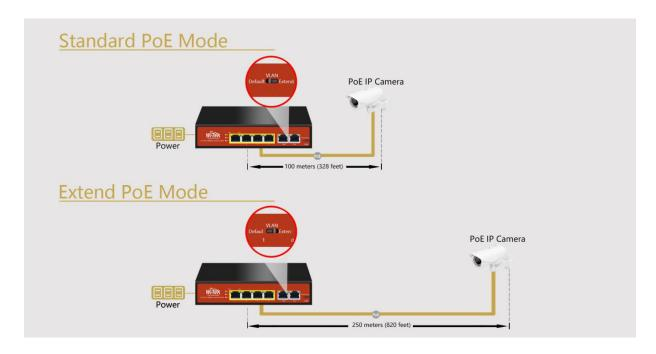
www.wireless-tek.com

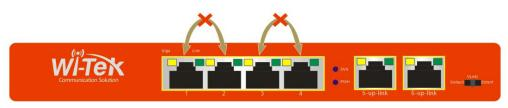
## **Support below brand VOIP PHONE**

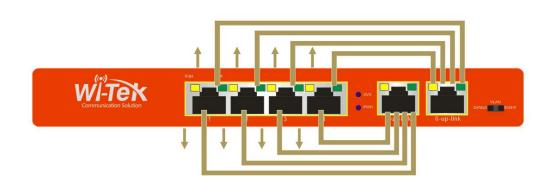












## Description

#### what this product does

WI-PS505V is a 6-port 10/100Mbps unmanaged switch design for SMB VoIP application that requires no configuration and provides 4 PoE Ports. The 6-Port 10/100Mbps desktop switch provides an easy way to expand your wired network. All 6 ports support auto-MDI/MDIX, eliminating the need to worry about the type of cable to use. Featuring full duplex mode, the WI-PS505V can process data at a rate of up to 200Mbps making it an ideal choice for expanding your high performance wired network. Its Port VLAN and fixed Qos for Voice can make smooth transmit VOIP data. Based on Port priority: define 2 level group ports to keep VoIP ports high priority transfer, Leve-1 Ports group is Ports1-2 and 2 uplink ports, Leve-2 Ports group is Ports3-4, so you can connect VoIP phone to Port 1-2 for keep fastest data transmit to uplink ports

#### **High Performance**

WI-PS505V Fast Ethernet Switch provides 6 10/100Mbps Auto-Negotiation RJ45 ports. All ports support Auto MDI/MDIX function, eliminating the need for crossover cables or Uplink ports. Featuring non-blocking switching architecture, WI-PS505V forwards and filters packets at full wire-speed for maximum throughput. With 10K Jumbo frame, the performance of large files transfers is improved significantly. And IEEE 802.3x flow control for Full Duplex mode and back pressure for Half Duplex mode alleviate the traffic congestion and make WI-PS505V work reliably.

#### **Easy to Use**

The auto features of this Ethernet switch make installation plug and play and hassle-free. No configuring is required. Auto MDI/MDIX eliminates the need for crossover cables. Auto-negotiation on each port senses the link speed of a network device (10, 100 Mbps) and intelligently adjusts for compatibility and optimal performance.

# Specification

HARDWARE FEATURES	
Interface	6 10/100Mbps RJ45 Ports
Network Media	10/100BASE-TX: UTP category 5 or better (maximum 100m)
Fan Quantity	Fanless
Power Consumption	30W (max. with PoE device connected)
External Power Supply	Internal Power Adapter(Output: DC52V / 0.57A)
PoE Ports (RJ45)	Standard: 802.3 af/at compliant PoE Ports: Port1- Port4 Power Supply: 30W
Backplane Bandwidth	1.2Gbps
Mac Address Table	2K
Packet Forwarding	900Kpps

HARDWARE FEATURES	
Rate	
Buffer	768Kb
Jumbo Frame	10240B
Dimensions	190mm*130mm*35mm (L*W*H)

SOFTWARE FEATURES	
QoS	Based on Port priority
VLAN	Ports VLAN(Port isolation)
Transmission Method	Store-And-Forward
Advanced Functions	Priority Function Mac Address Auto-Learning And Auto-Aging Store and forward IEEE 802.3x flow control for Full-duplex Mode Backpressure for Half-duplex Mode
OTHERS	
Certification	CE, FCC, RoHS
Package Contents	POE Switch Electric Line Guide Book/Warranty Card
Environment	Operating Temperature: -10°C~55°C

